Content of the co

\$276.01

-\$276.01

\$191.08

\$191.08

Sep 22, 2022

\$0.00

Budget Billing Status

Total amount due

Payment due date

Summary of what you owe

Your new charges (details on following pages)

Cost of electricity (includes taxes and fees)

Amount due on your last bill

Your balance forward

Payment made, thank you

Your current settle-up debit balance is \$XX.XX. For Budget Billing information, visit aps.com/budgetbilling.

123 Main St Questions?

Log in to My Account at aps.com

Go to **support.aps.com** for help

Stay informed. Visit aps.com/alerts

Your Monthly Plan Comparison

Based on your energy usage over the past 4 months, you're already on the plan that saved you the most money - Fixed Energy Charge Plan - Tier 2. Learn more at **aps.com/plans**.

Helping those in need

Whether you're looking to give a little help or need help yourself, you have options. With Project SHARE, for as little as a \$1 each month, you can help Arizonians in need pay their energy bill and qualified customers can get up to \$300 annually to help pay their energy bill with the program. Visit aps.com/assistance to learn more about Project SHARE and all of the assistance programs available.

DIII L	Descriptions.
0	Summary of what you owe -This section will inform It will also inform you of your next payment due of page 2 of bill instead.
2	Program enrollment information -You will find any in here, such as AutoPay or Budget Billing.
3	Account information-Here you will find your acco
4	Plan comparison -Review this information to see i money or if you can save on a different plan.
•	ADC measures Vou will find important information
5	APS messages -You will find important information from APS here.

Bill Descriptions

orm you of any credits or balances due on your account. e date. If you have more than one service address, see

any information about programs that you are enrolled

count number and the service address.

e if you are already on the plan that saves you the most

tion regarding your account, programs or other news

aps

Your electricity bill September 1, 2022

Service plan: Fixed Energy Charge Plan - Tier 2

John Doe

\$191.08

Your account number 0123456789 Meter number: XX0000

Meter reading cycle: 09

Charges for electricity services

Cost of electricity you used

Customer account charge	\$2.04
Delivery service charge	\$34.27
Environmental benefits surcharge	\$4.58
Federal environmental improvement surcharge	\$0.46
System benefits charge	\$3.61
Power supply adjustment*	\$8.66
Metering*	\$5.64
Meter reading*	\$2.04
Billing*	\$2.28
Generation of electricity*	\$90.41
Federal transmission and ancillary services*	\$12.58
Federal transmission cost adjustment*	\$0.93
LFCR adjustor	\$3.02
Cost of electricity you used	\$170.52

Taxes and fees

Regulatory assessment	\$0.41
State sales tax	\$9.76
County sales tax	\$1.22
City sales tax	\$5.75
Franchise fee	\$3.42
Cost of electricity with taxes and fees	\$191.08

Total charges for electricity services

* These services are currently provided by APS but may be provided by a competitive supplier.

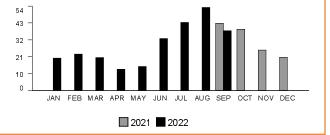
Tier 2, Your Current Monthly Average is 883 kWh

Your tier is for an average monthly energy usage of 601 to 999 kWh. By November, if your average is more than 999 kWh, you will be placed on a higher-priced tier in December.

Amount of electricity you used

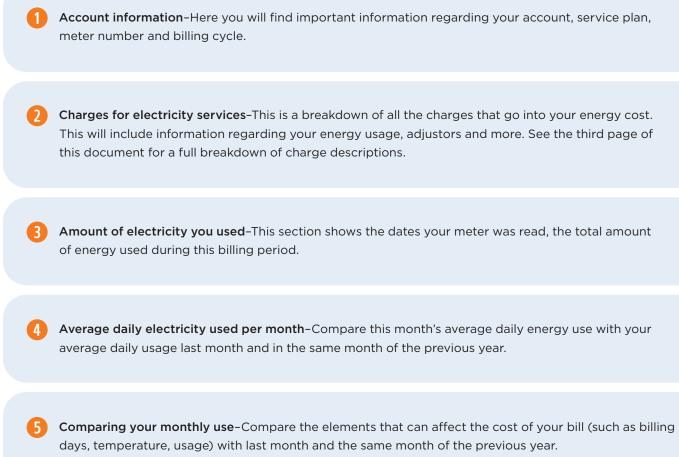
Meter reading on Sep 1	54641
Meter reading on Aug 2	53494
Total electricity you used, in kWh	1147

Average daily electricity use per month kWh



Comparing your monthly use			
	This month	Last month	This month last year
Billing days	30	32	29
Average outdoor temperature	92°	95°	91°
Your total use in kWh	1147	1700	1248
Your average daily cost	\$6.37	\$8.63	\$7.13

Bill Descriptions:



This will include information regarding your energy usage, adjustors and more. See the third page of

Your electricity bill September 1, 2022	John Doe	Your account number 0123456789
Service plan: Fixed Energy Charge P	an - Tier 2	Meter number: XX0000

Meter number: XX0000 Meter reading cycle: 09

Charges for electricity services

Cost of electricity you used

Taxes and fees

Cost of electricity with taxes and fees

Total charges for electricity services

14 Regulatory assessment

State sales tax

City sales tax

15 Franchise fee

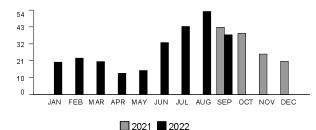
County sales tax

1	Customer account charge	\$2.04
2	Delivery service charge	\$34.27
ð	Environmental benefits surcharge	\$4.58
4	Federal environmental improvement surcharge	\$0.46
6	System benefits charge	\$3.61
6	Power supply adjustment*	\$8.66
0	Metering*	\$5.64
8	Meter reading*	\$2.04
9	Billing*	\$2.28
10	Generation of electricity*	\$90.41
1	Federal transmission and ancillary services*	\$12.58
12	Federal transmission cost adjustment*	\$0.93
B	LFCR adjustor	\$3.02
	Cost of electricity you used	\$170.52

Amount of electricity you used

Meter reading on Sep 1	54641
Meter reading on Aug 2	53494
Total electricity you used, in kWh	1147

Average daily electricity use per month kWh





Comparing your monthly use

\$0.41

\$9.76

\$1.22 \$5.75

\$3.42

\$191.08

\$191.08

	This month	Last month	This month last year
Billing days	30	32	29
Average outdoor temperature	92°	95°	91°
Your total use in kWh	1147	1700	1248
Your average daily cost	\$6.37	\$8.63	\$7.13

Glossary of terms:

- electricity or not.
- and substations.
- Corporation Commission, including energy efficiency and renewable energy projects.
- Federal environmental improvement surcharge*-A charge to recover a portion of the cost of to comply with environmental standards mandated by federal laws or regulations.
- Systems benefits charge-A charge to cover the costs of programs approved by the Arizona by the Commission.
- power costs.
- Metering-A charge for providing and servicing the meter.
- Meter reading-A fixed fee to determine your energy use.
- Billing-The cost of calculating and providing your monthly statement.
- Generation of electricity-The cost of producing the electricity you used this month.
- generating facilities and other sources to the APS distribution lines.
- in transmission-related costs procured to serve retail customers.
- **B**
- 14 Arizona Corporation Commission and Residential Utility Consumer's Office.

* These services are currently provided by APS but may be provided by a competitive supplier.

Tier 2, Your Current Monthly Average is 883 kWh

Your tier is for an average monthly energy usage of 601 to 999 kWh. By November, if your average is more than 999 kWh, you will be placed on a higher-priced tier in December

Customer account charge-The minimum charge for having service available, whether you used

Delivery service charge-A charge, based on your kWh usage and/or kW demand, to build and operate the equipment for delivering electricity to your home, including lines, poles, transformers

Environmental benefits surcharge-A charge to cover the costs of programs approved by the Arizona

investments and expenses for environmental improvements at APS's generation facilities designed

Corporation Commission, including low-income assistance, demand side management, customer education, environmental, renewables, long-term public benefit research and development, nuclear fuel disposal and nuclear power plant decommissioning programs as well as other programs approved

Power supply adjustment-An adjustment mechanism to recover fluctuations in fuel and purchased

Federal transmission and ancillary services-The cost for moving high voltage electricity from

Federal transmission cost adjustment-A cost, based on your kWh usage, to adjust for annual charges

LFCR adjustor-A charge to recover fixed costs of providing service, such as power poles, wires, and other delivery infrastructure, that are lost due to mandated energy efficiency and rooftop solar.

Regulatory assessment-A cost imposed on customers of state-regulated utilities to help fund the

Franchise fee-A charge by a municipality for APS's use of the public rights-of-way for its facilities.